

Object 1

Dubai Is a Gallery, and Buildings Are Showpieces



District 13, Jumeirah Village Circle

Building Description: G+3P+16 RETAIL 1, 2

Anticipated Handover: Q2 2027 Anticipated Service Charge: AED 15/Sq.Ft. Introducing an architectural marvel in JVC, Dubai, where modern living seamlessly blends with artistic flair. This unique residential tower captivates with its curved design, reflecting the essence of Dubai's luxury and innovation. The building's distinctive structure, featuring interconnected sections, symbolizes both unity and individuality, setting a new benchmark for contemporary living.

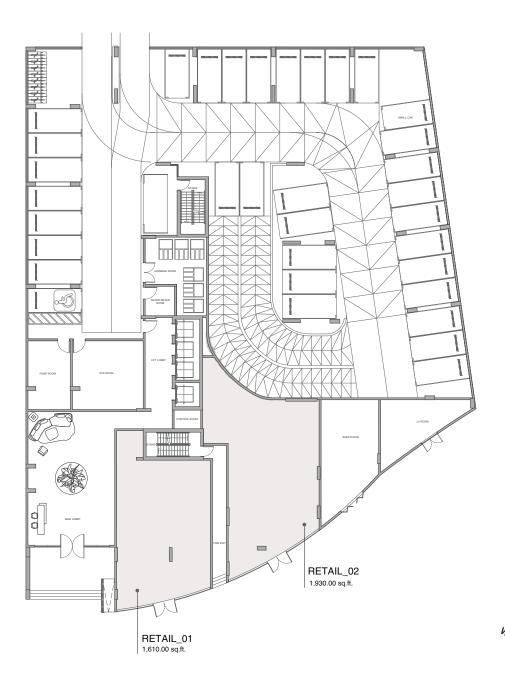


Floor Plans



GOUND FLOOR PLAN FLOOR: G





TYPICAL FLOOR PLAN FLOOR: 1

tetris

JVC COMMUNITY

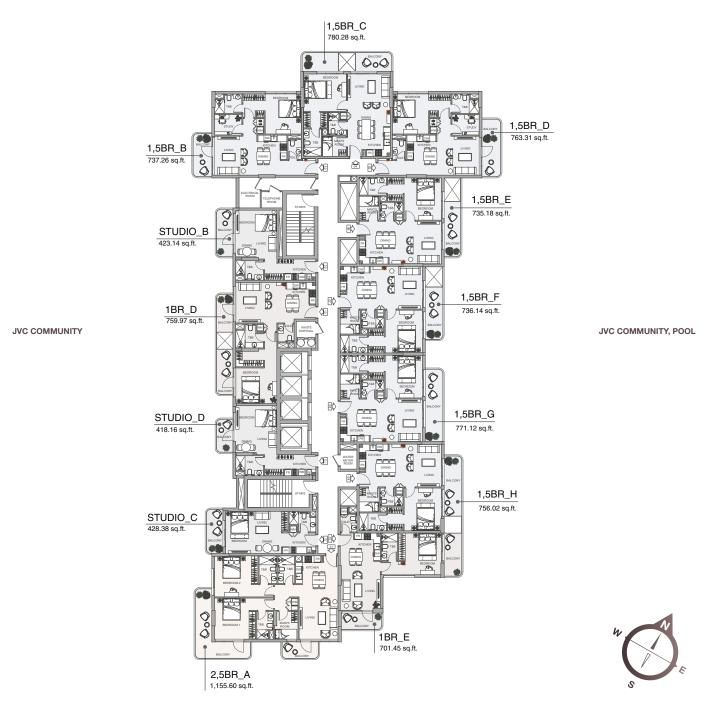


JVC COMMUNITY

tetris

FLOOR: 2, 6, 10, 14

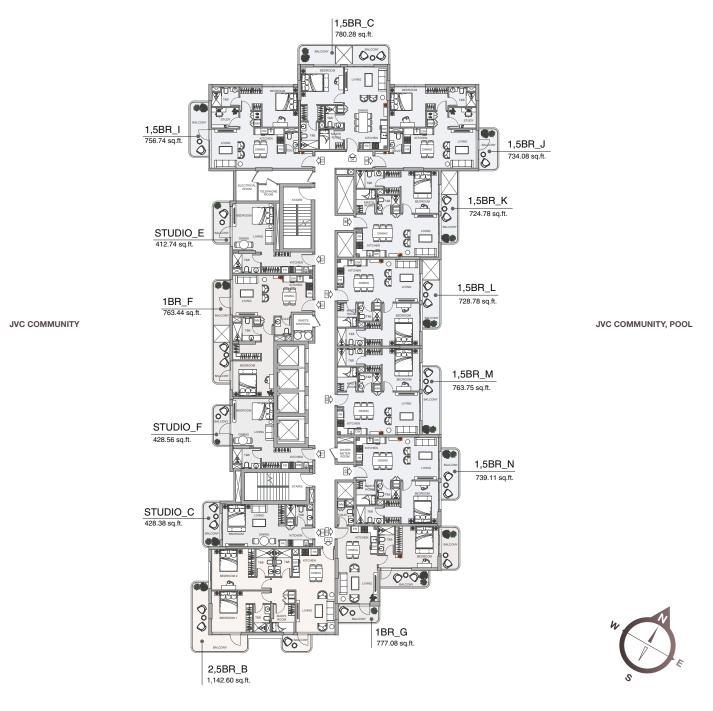




FLOOR: 3, 7, 11, 15



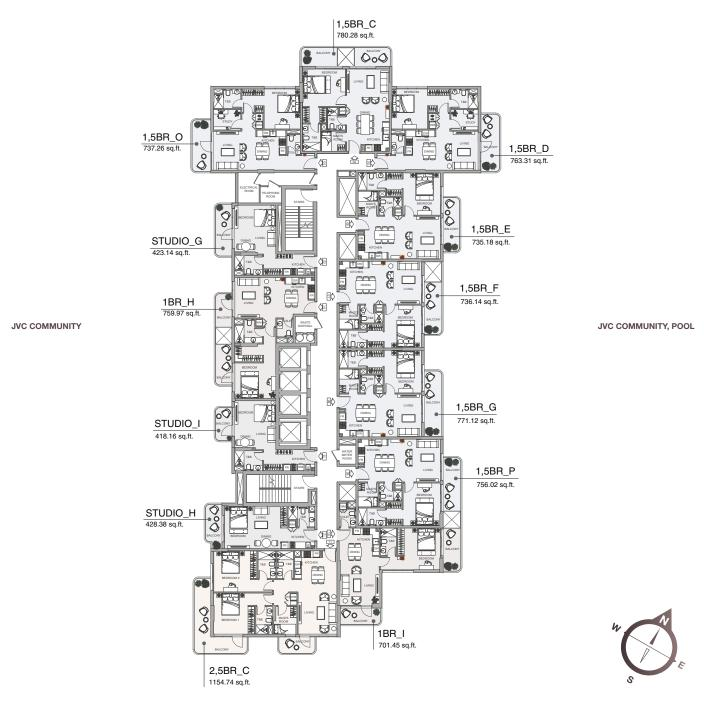
JVC COMMUNITY



tetris

FLOOR: 4, 8, 12, 16

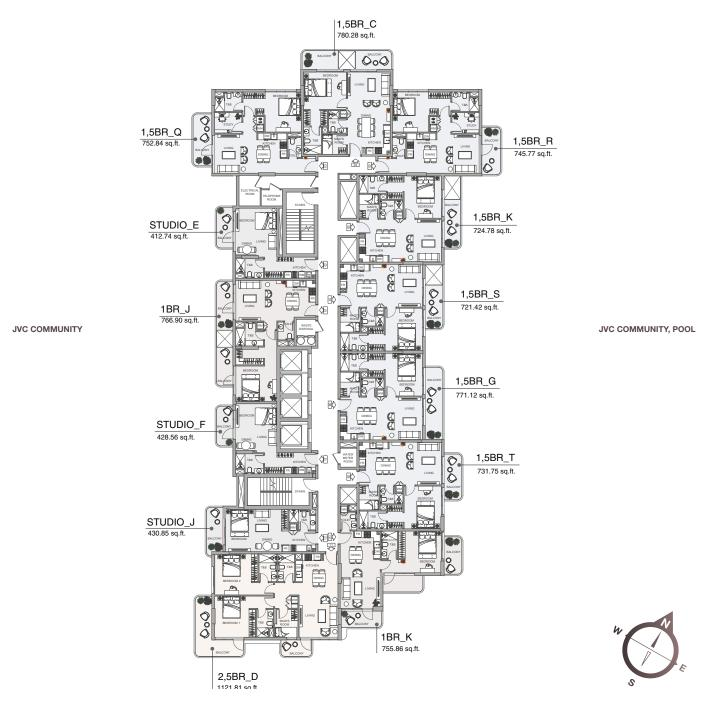
JVC COMMUNITY



FLOOR: 5, 9, 13



JVC COMMUNITY



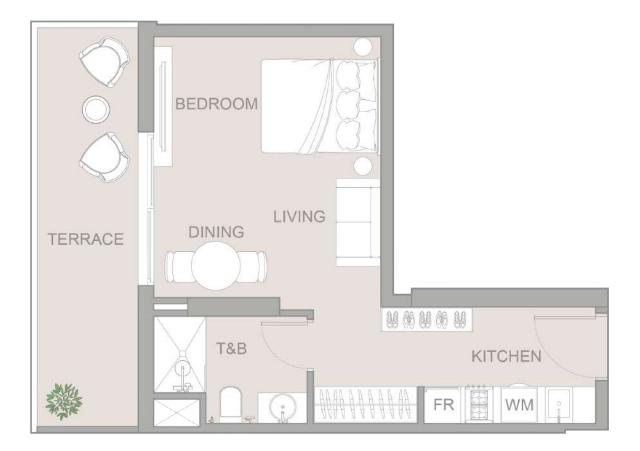


Studio



STUDIO FLOOR: 1

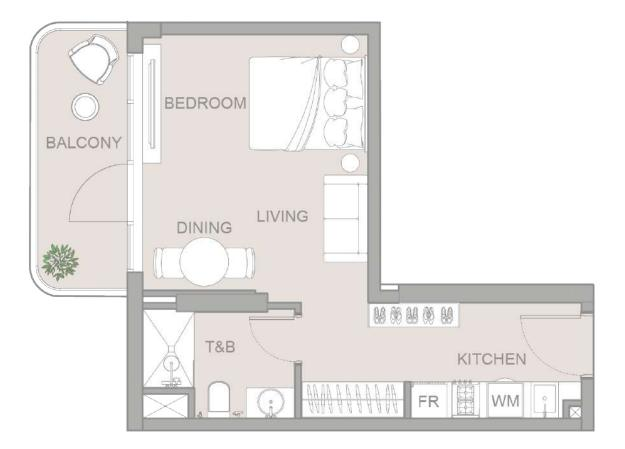






STUDIO FLOOR: 2, 6, 10, 14







STUDIO FLOOR: 2, 3, 6, 7, 10, 11, 14, 15

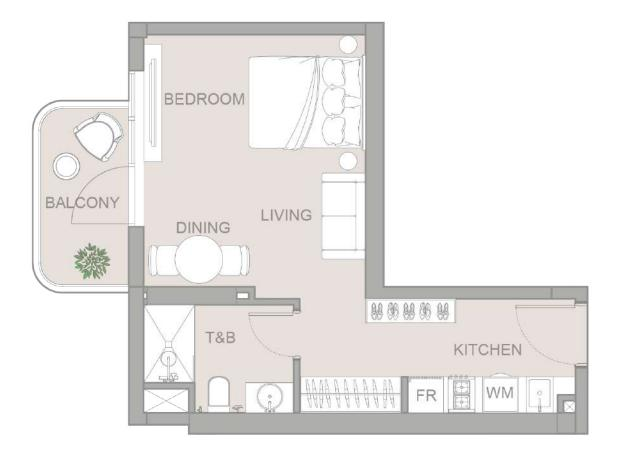






STUDIO FLOOR: 2, 6, 10, 14

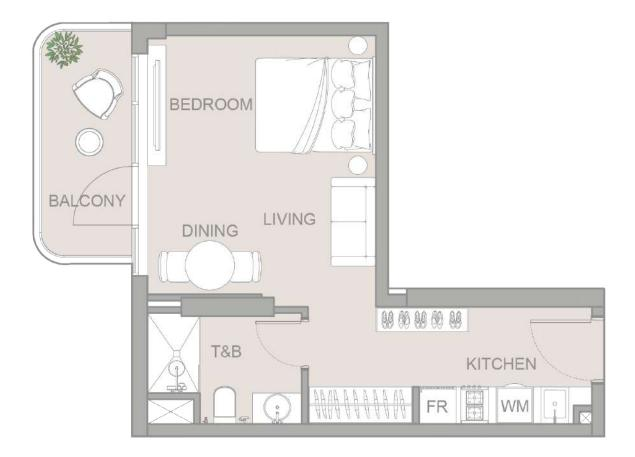






STUDIO FLOOR: 3, 5, 7, 9, 11, 13, 15

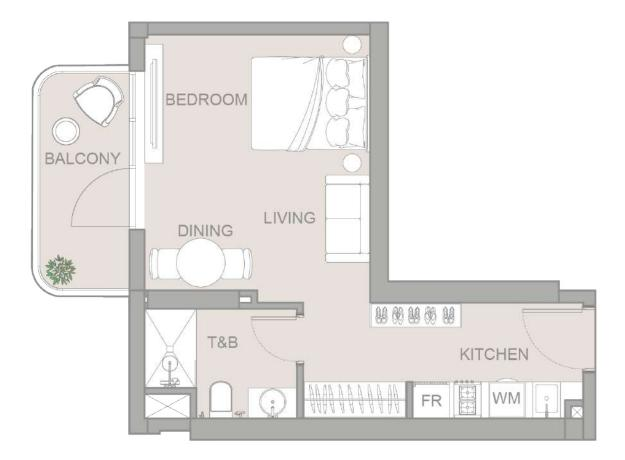






STUDIO FLOOR: 3, 5, 7, 9, 11, 13, 15

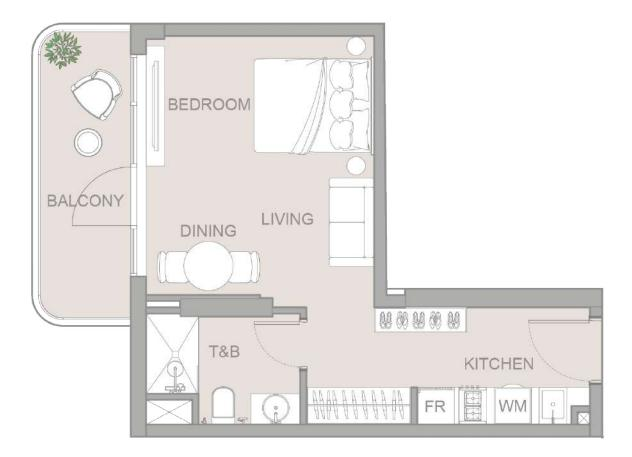






STUDIO FLOOR: 4, 8, 12, 16

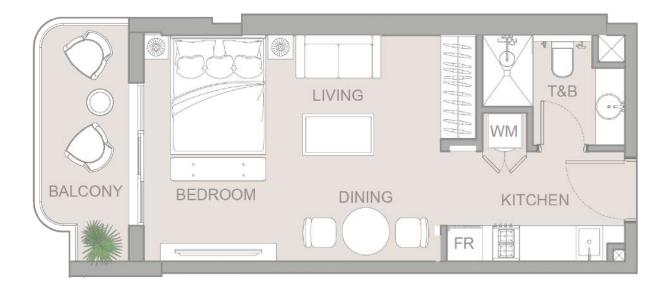






STUDIO FLOOR: 4, 8, 12, 16







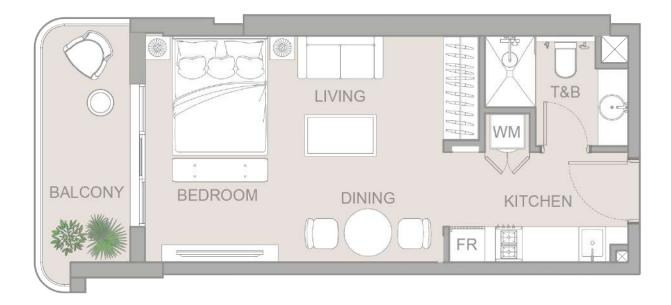


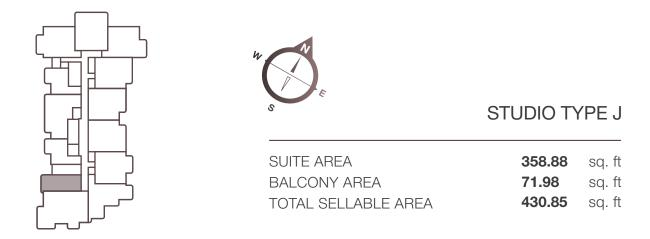




STUDIO FLOOR: 5, 9, 13









One bedroom



ONE BEDROOM FLOOR: 1







FLOOR: 1







ONE BEDROOM FLOOR: 1



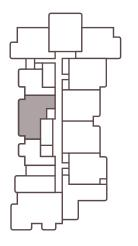




FLOOR: 2, 6, 10, 14









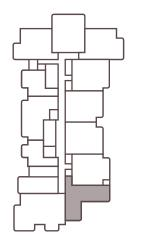
1 BR TYPE D

SUITE AREA	629.77	sq. ft
BALCONY AREA	130.20	sq. ft
TOTAL SELLABLE AREA	759.97	sq. ft

FLOOR: 2, 6, 10, 14









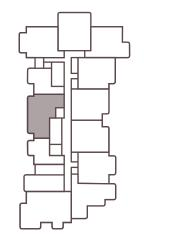
1 BR TYPE E

SUITE AREA	565.74	sq. ft
BALCONY AREA	135.71	sq. ft
TOTAL SELLABLE AREA	701.45	sq. ft

FLOOR: 3, 7, 11, 15









1 BR TYPE F

SUITE AREA	629.77	sq. ft
BALCONY AREA	133.67	sq. ft
TOTAL SELLABLE AREA	763.44	sq. ft

FLOOR: 3, 7, 11, 15









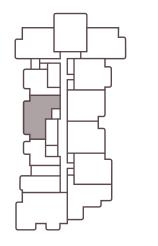
1 BR TYPE G

SUITE AREA	565.74	sq. ft
BALCONY AREA	211.35	sq. ft
TOTAL SELLABLE AREA	777.09	sq. ft

FLOOR: 4, 8, 12, 16









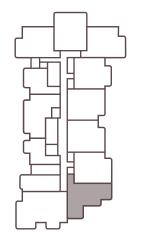
1 BR TYPE H

SUITE AREA	629.77	sq. ft
BALCONY AREA	130.20	sq. ft
TOTAL SELLABLE AREA	759.97	sq. ft

FLOOR: 4, 8, 12, 16









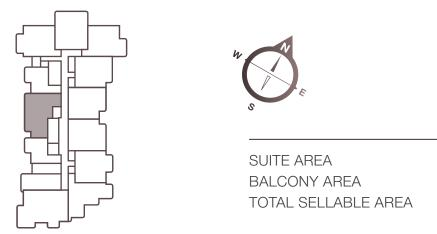
1 BR TYPE I

SUITE AREA	565.74	sq. ft
BALCONY AREA	135.71	sq. ft
TOTAL SELLABLE AREA	701.45	sq. ft

FLOOR: 5, 9, 13







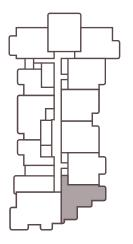
1 BR TYPE J

629.77	sq. ft
137.13	sq. ft
766.90	sq. ft



FLOOR: 5, 9, 13







1 BR TYPE K

SUITE AREA	649.39	sq. ft
BALCONY AREA	75.39	sq. ft
TOTAL SELLABLE AREA	724.78	sq. ft



One bedroom pro



ONE BEDROOM PRO FLOOR: 1







FLOOR: 2, 6, 10, 14







FLOOR: 2, 3, 4, 5, 6, 7, 8, 9, 10, 11, 12, 13, 14, 15, 16









1,5 BR TYPE C

SUITE AREA	652.40	sq. ft
BALCONY AREA	127.88	sq. ft
TOTAL SELLABLE AREA	780.28	sq. ft

FLOOR: 2, 4, 6, 8, 10, 12, 14, 16







FLOOR: 2, 4, 6, 8, 10, 12, 14, 16







1,5 BR TYPE E

sq. ft

sq. ft

sq. ft

649.39

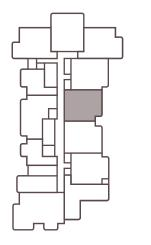
85.79

735.18

FLOOR: 2, 4, 6, 8, 10, 12, 14, 16









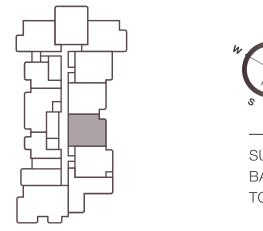
1,5 BR TYPE F

SUITE AREA	649.33	sq. ft
BALCONY AREA	86.81	sq. ft
TOTAL SELLABLE AREA	736.14	sq. ft



FLOOR: 2, 4, 5, 6, 8, 9, 10, 12, 13, 14, 16





1,5 BR TYPE G

UITE AREA	649.33	sq. ft
ALCONY AREA	121.78	sq. ft
OTAL SELLABLE AREA	771.12	sq. ft

FLOOR: 2, 6, 10, 14









1,5 BR TYPE H

 SUITE AREA
 656.60
 sq. ft

 BALCONY AREA
 99.42
 sq. ft

 TOTAL SELLABLE AREA
 756.02
 sq. ft



FLOOR: 3, 7, 11, 15





FLOOR: 3, 7, 11, 15



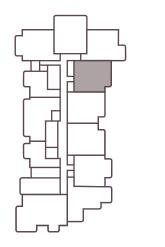




FLOOR: 3, 5, 7, 9, 11, 13, 15









1,5 BR TYPE K

SUITE AREA	649.39	sq. ft
BALCONY AREA	75.39	sq. ft
TOTAL SELLABLE AREA	724.78	sq. ft

FLOOR: 3, 7, 11, 15



sq. ft

sq. ft

sq. ft







FLOOR: 3, 7, 11, 15







1,5 BR TYPE M

SUITE AREA	649.33	sq. ft
BALCONY AREA	114.42	sq. ft
TOTAL SELLABLE AREA	763.75	sq. ft

FLOOR: 3, 7, 11, 15









1,5 BR TYPE N

SUITE AREA	656.60	sq. ft
BALCONY AREA	82.51	sq. ft
TOTAL SELLABLE AREA	739.11	sq. ft

FLOOR: 4, 8, 12, 16



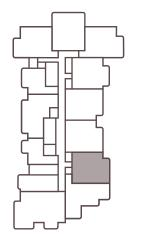




FLOOR: 4, 8, 12, 16









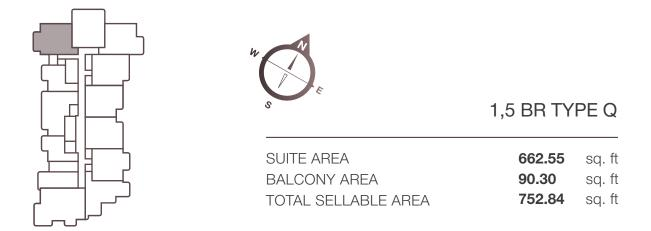
1,5 BR TYPE P

SUITE AREA	656.60	sq. ft
BALCONY AREA	99.42	sq. ft
TOTAL SELLABLE AREA	756.02	sq. ft

FLOOR: 5, 9, 13







FLOOR: 5, 9, 13







FLOOR: 5, 9, 13







1,5 BR TYPE S

sq. ft

sq. ft

sq. ft

649.33

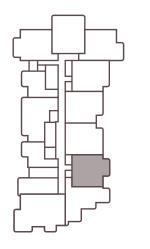
72.09

721.42

FLOOR: 5, 9, 13









1,5 BR TYPE T

SUITE AREA	656.60	sq. ft
BALCONY AREA	75.15	sq. ft
TOTAL SELLABLE AREA	731.75	sq. ft

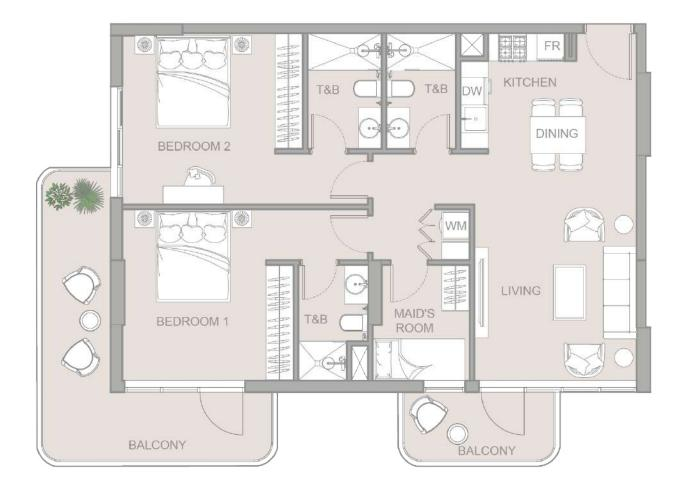


Two Bedroom Pro



FLOOR: 2, 6, 10, 14







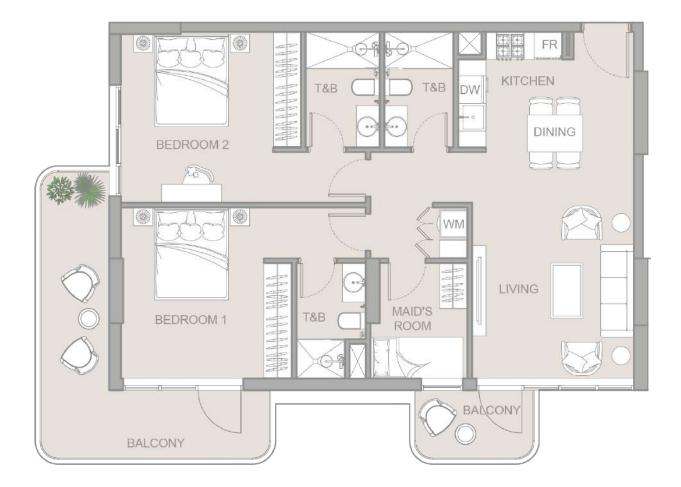


2,5 BR TYPE A

SUITE AREA BALCONY AREA TOTAL SELLABLE AREA 933.76 sq. ft221.84 sq. ft1,155.60 sq. ft

FLOOR: 3, 7, 11, 15









2,5 BR TYPE B

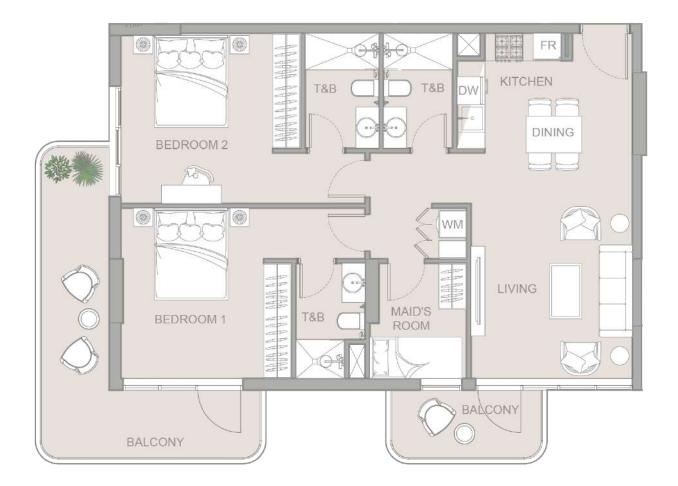
SUITE AREA93BALCONY AREA20TOTAL SELLABLE AREA1,1

933.76 sq. ft **208.84** sq. ft

1,142.60 sq. ft

FLOOR: 4, 8, 12, 16







FLOOR: 5, 9, 13



