





1 BEDROOM - A





UNIT - 1 & 8

### LEVEL 10

UNIT AREA			
INTERNAL AREA	74.51	SQ.M.	801.95 SQ.FT.
EXTERNAL AREA	3.89	SQ.M.	41.91 SQ.FT.
TOTAL AREA	78.4	SQ.M.	843.86 SQ.FT.



## **DISCLAIMER:**





UNIT - 1 & 8

### LEVEL 11-25

LINIT	AREA
	AREA

INTERNAL AREA	74.51	SQ.M.	801.95	SQ.FT.
EXTERNAL AREA	3.89	SQ.M.	41.91	SQ.FT.
TOTAL AREA	78.4	SQ.M.	843.86	SQ.FT.



### **DISCLAIMER:**





UNIT - 1 & 6

### LEVEL 27-40

	_		
UN	IT.	ΔR	FΔ

TOTAL AREA	78.4	SQ.M.	843.86	SQ.FT.
EXTERNAL AREA	3.89	SQ.M.	41.91	SQ.FT.
INTERNAL AREA	74.51	SQ.M.	801.95	SQ.FT.



## **DISCLAIMER:**





1 BEDROOM - B





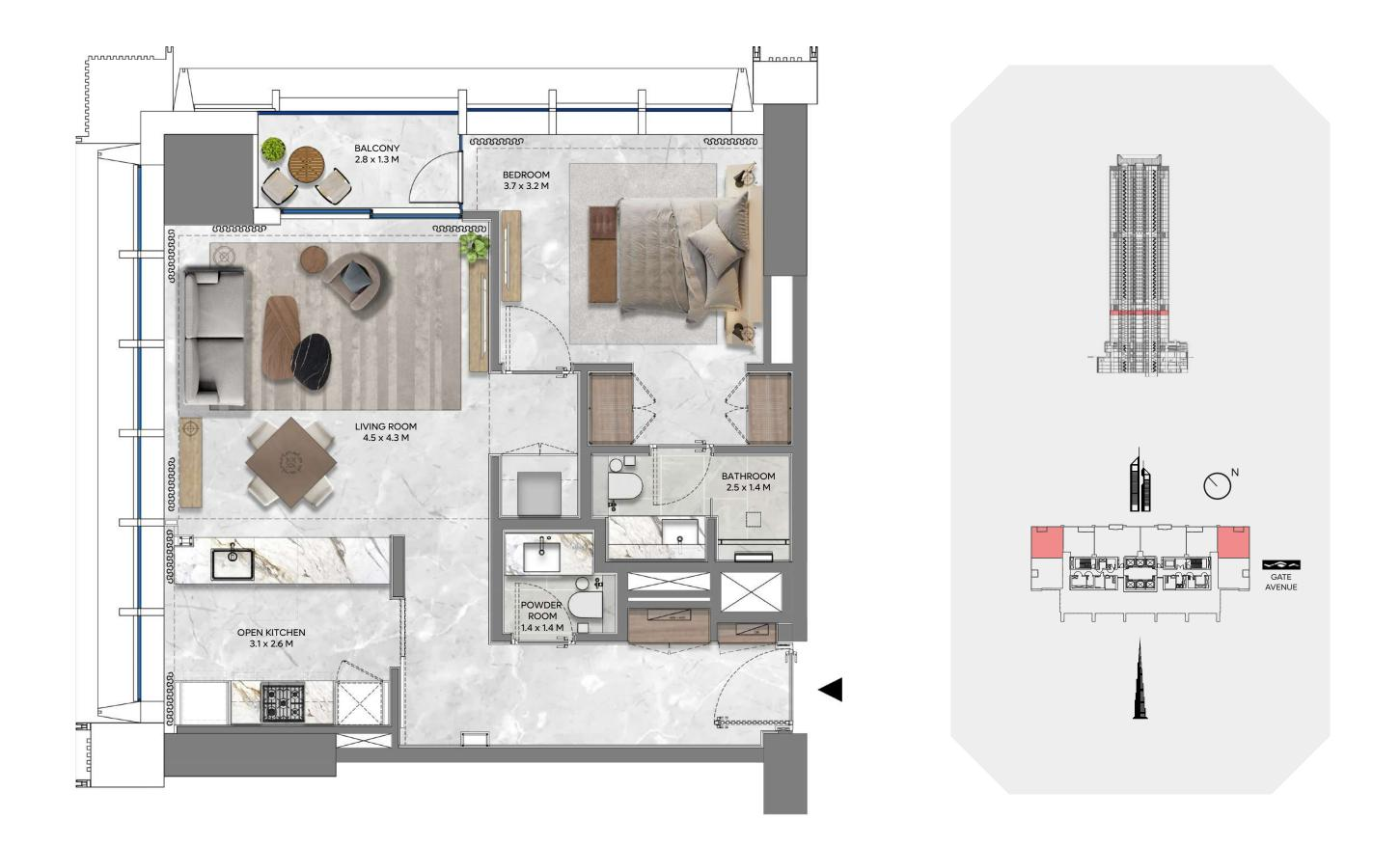
### **1 BEDROOM-B**

UNIT - 2 & 7

### LEVEL 10

UNIT	AREA
	ALLA

INTERNAL AREA	76.89	SQ.M.	827.60	SQ.FT.
EXTERNAL AREA	4.04	SQ.M.	43.50	SQ.FT.
TOTAL AREA	80.93	SQ.M.	871.10	SQ.FT.



### **DISCLAIMER:**





### **1 BEDROOM-B**

UNIT - 2,7,9,14

### LEVEL 11-25

LINIT	AREA
	AKEA

INTERNAL AREA	76.89	SQ.M.	827.60	SQ.FT.
EXTERNAL AREA	4.04	SQ.M.	43.50	SQ.FT.
TOTAL AREA	80.93	SQ.M.	871.10	SQ.FT.



## **DISCLAIMER:**





## FLOOR PLAN 1 BEDROOM - C



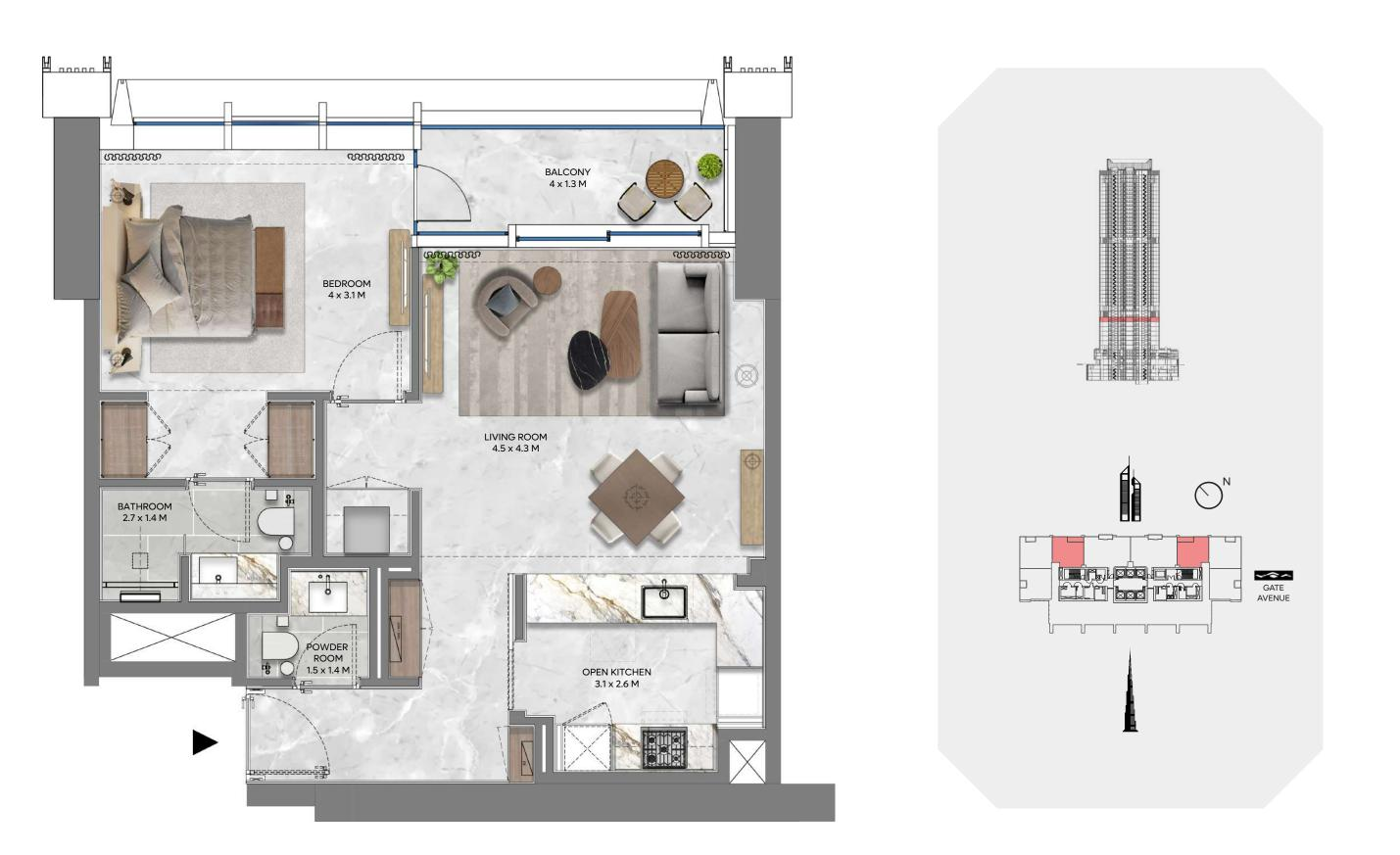


### **1 BEDROOM-C**

UNIT - 3 & 6

### LEVEL 10

UNIT AREA				
INTERNAL AREA	66.85	SQ.M.	719.57	SQ.FT.
EXTERNAL AREA	6.76	SQ.M.	72.74	SQ.FT.
TOTAL AREA	73.61	SQ.M.	792.31	SQ.FT.



## **DISCLAIMER:**





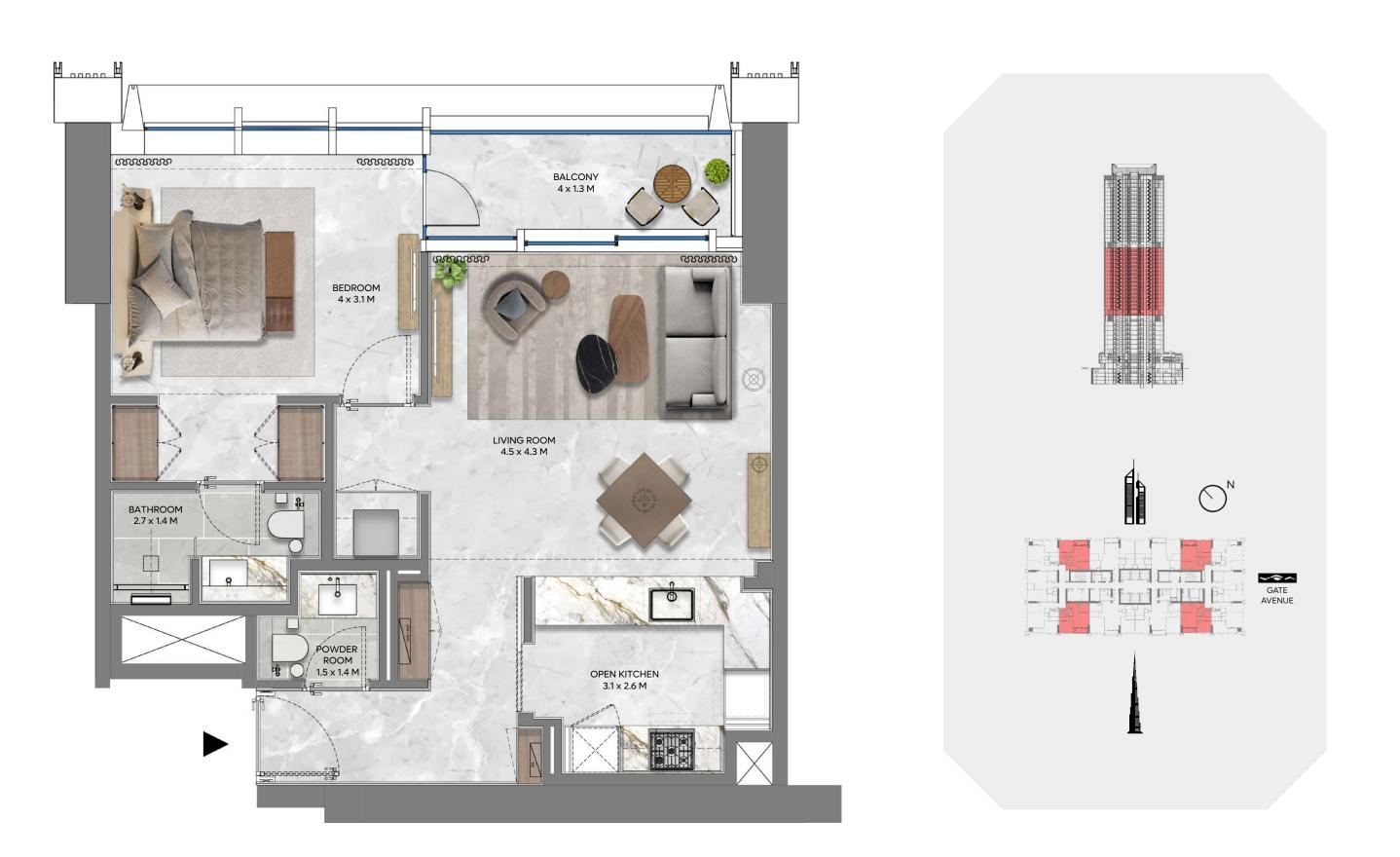
### **1 BEDROOM-C**

UNIT - 3,6,10,13

### LEVEL 11-25

LINIT	AREA

INTERNAL AREA	66.85	SQ.M.	719.57	SQ.FT.
EXTERNAL AREA	6.76	SQ.M.	72.74	SQ.FT.
TOTAL AREA	73.61	SQ.M.	792.31	SQ.FT.



## **DISCLAIMER:**





2 BEDROOM - A

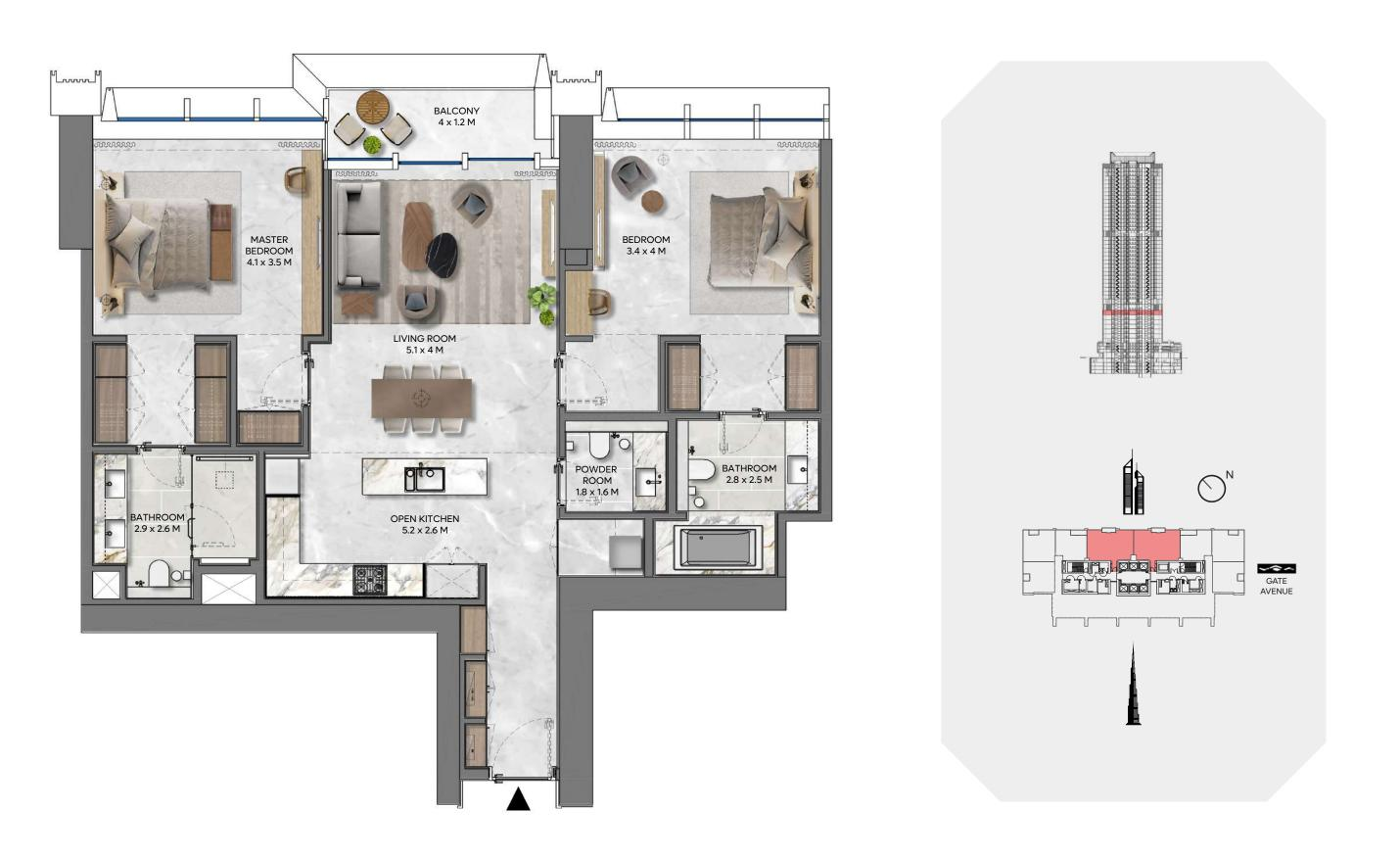




UNIT - 4 & 5

### LEVEL 10

UNIT AREA				
INTERNAL AREA	116.29	SQ.M.	1,251.70	SQ.FT
EXTERNAL AREA	5.23	SQ.M.	56.33	SQ.FT
TOTAL AREA	121.52	SQ.M.	1,308.03	SQ.FT



## **DISCLAIMER:**



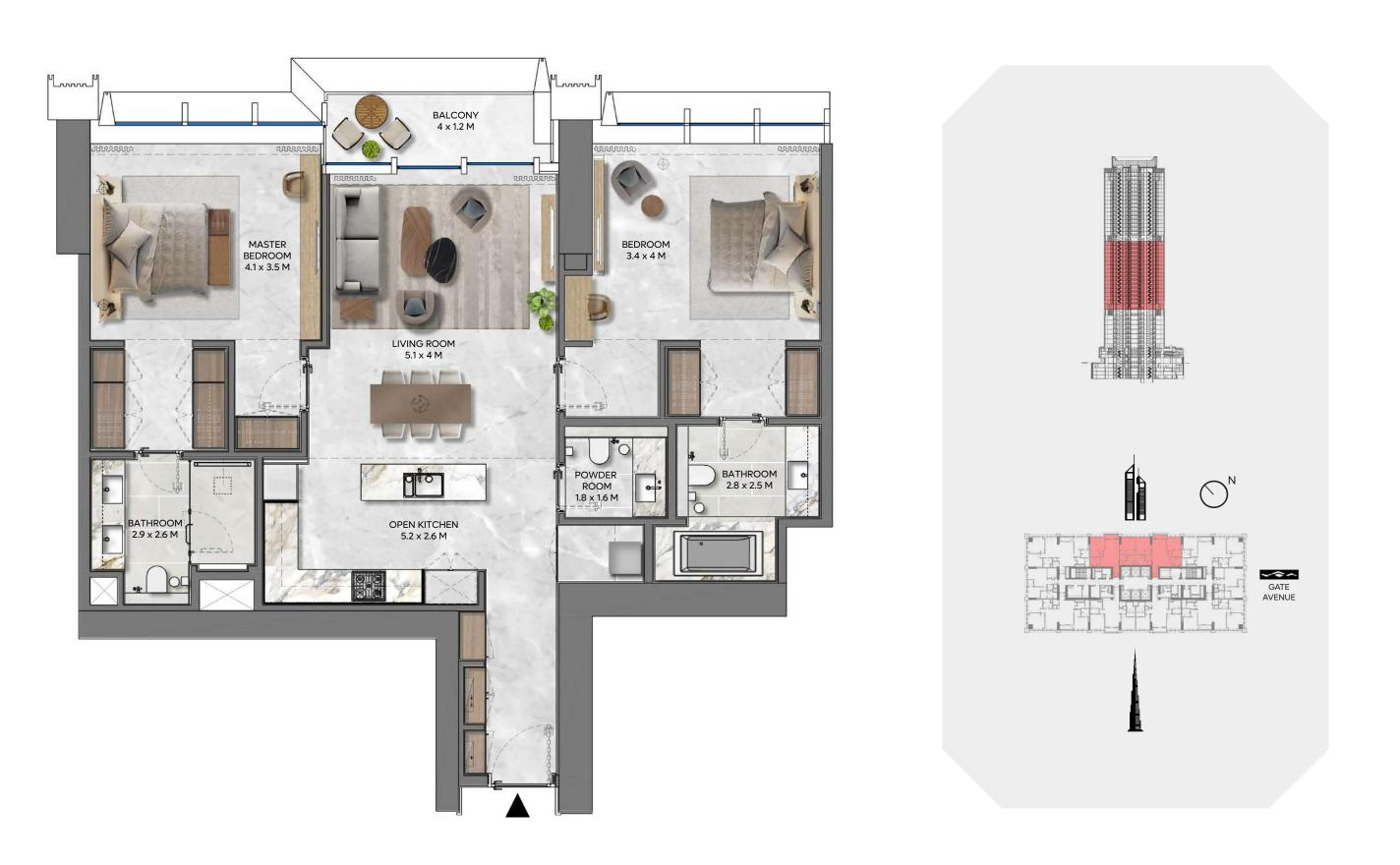


UNIT - 4 & 5

### LEVEL 11-25

UNIT	AREA

TOTAL AREA	121.52	SQ.M.	1,308.03	SQ.FT.
EXTERNAL AREA	5.23	SQ.M.	56.33	SQ.FT.
INTERNAL AREA	116.29	SQ.M.	1,251.70	SQ.FT.



## **DISCLAIMER:**



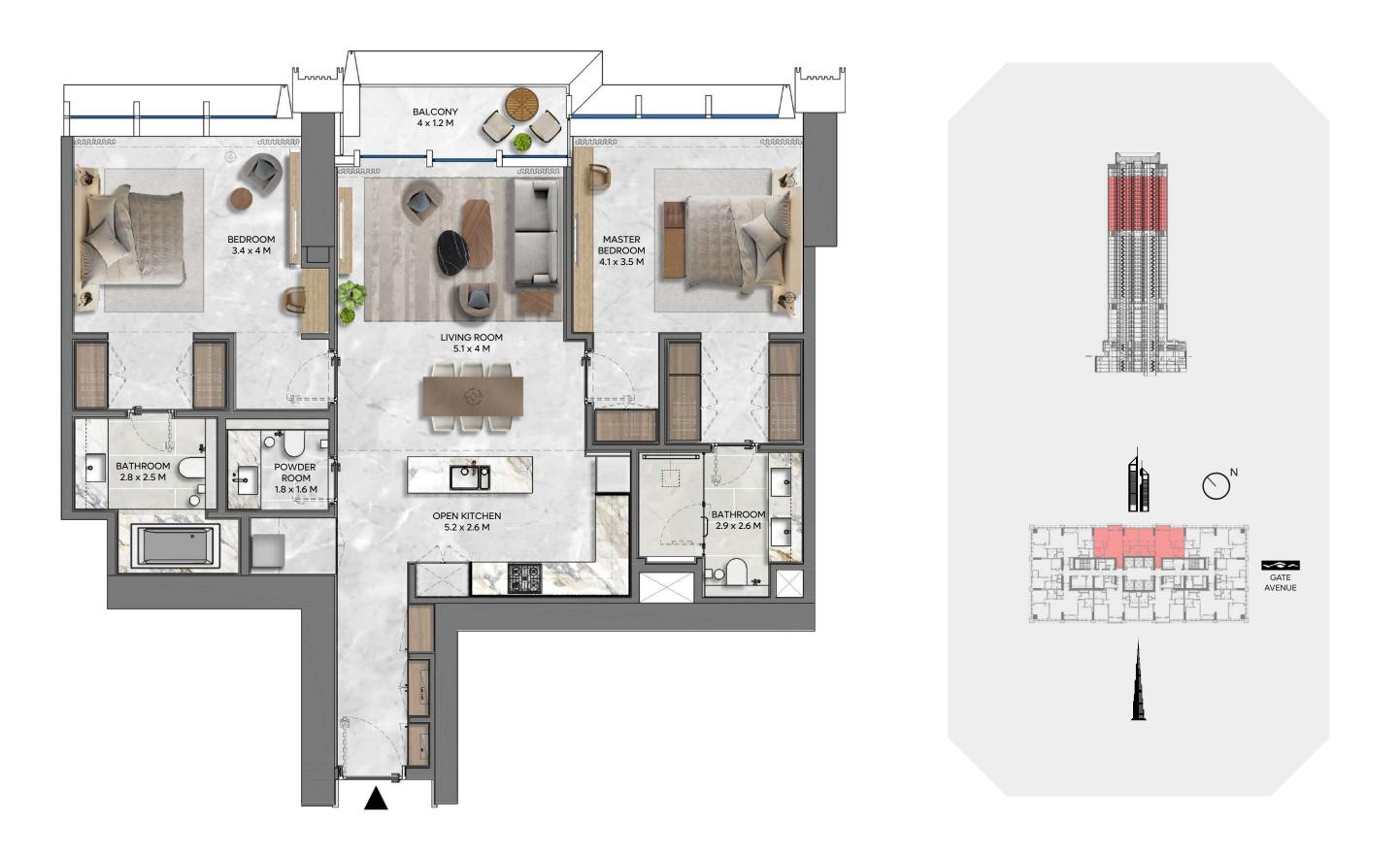


UNIT - 3 & 4

### LEVEL 27-40

UN	IT	AR	EA

TOTAL AREA	121.42	SQ.M.	1,307.01	SQ.FT.
EXTERNAL AREA	5.23	SQ.M.	56.33	SQ.FT.
INTERNAL AREA	116.19	SQ.M.	1,250.68	SQ.FT.



## **DISCLAIMER:**





2 BEDROOM - B





### 2 BEDROOM-B

UNIT - 11 & 12

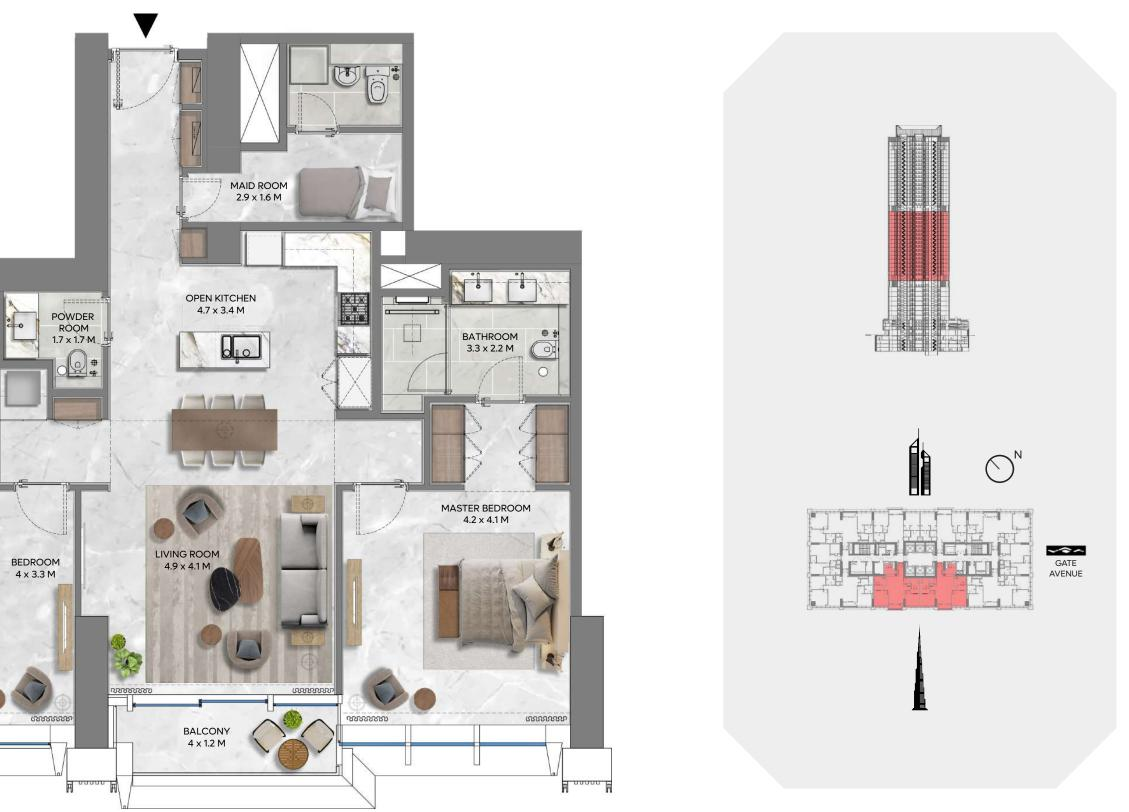
### LEVEL 11-25

UNIT	AREA
	AREA

56.32 SQ.FT.
1,438.84 SQ.FT.



## **DISCLAIMER:**







### 2 BEDROOM-B

UNIT - 8 & 9

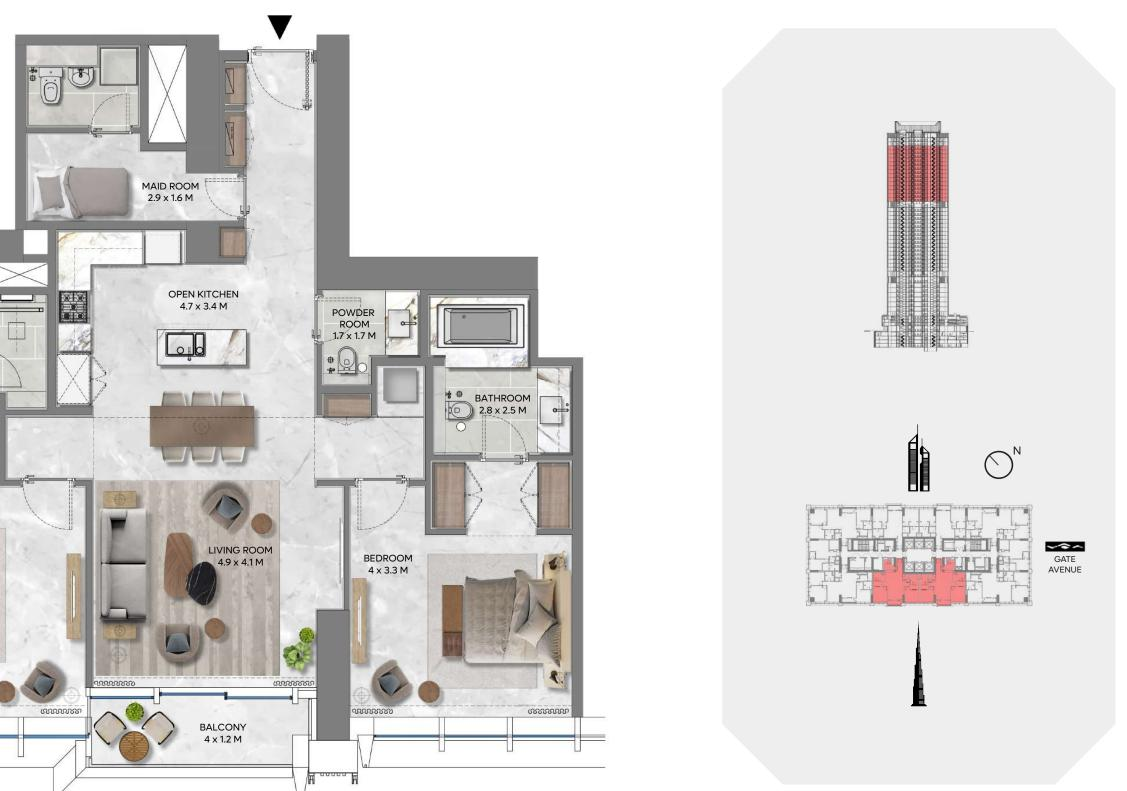
### LEVEL 27-40

UNIT	AREA
	AREA

INTERNAL AREA	128.44	SQ.M.	1,382.52	SQ.FT.
EXTERNAL AREA	5.23	SQ.M.	56.32	SQ.FT.
TOTAL AREA	133.67	SQ.M.	1,438.84	SQ.FT.



## **DISCLAIMER:**







3 BEDROOM





### **3 BEDROOM**

UNIT - 2,5,7,10

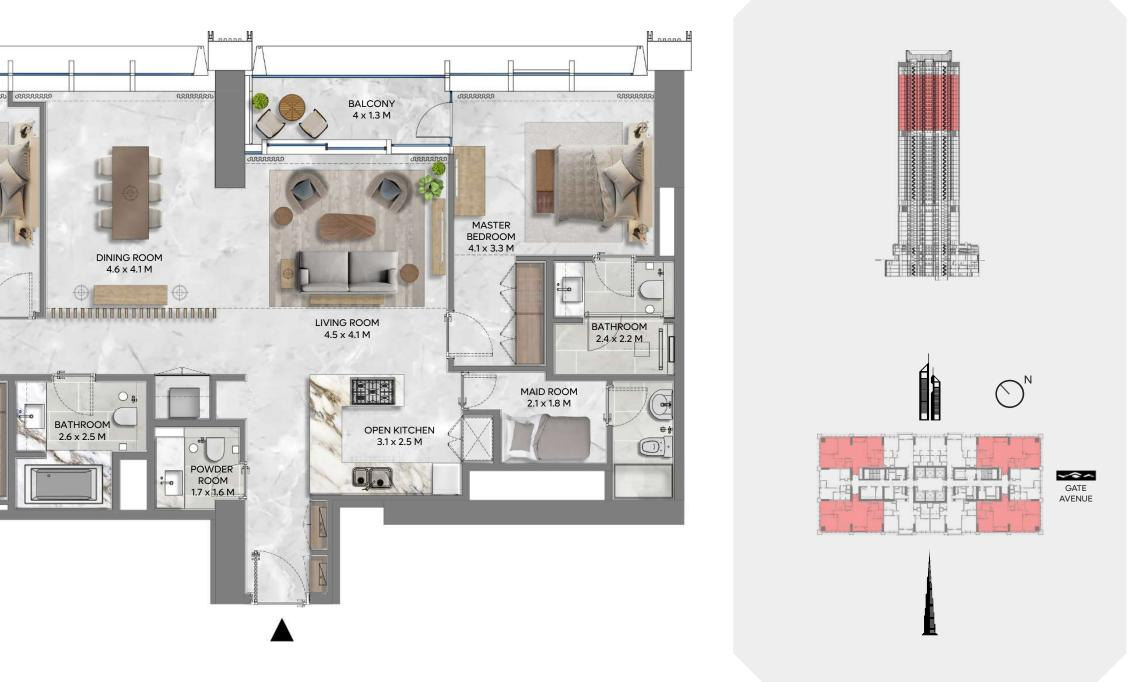
### LEVEL 27-40

	ammo
BEDROOM 4.7 x 4.5 M	
BEDROOM 4.1 x 3.7 M	
Constant of the second of the	

### **UNIT AREA**

INTERNAL AREA	157.10	SQ.M.	1,691.00	SQ.FT.
EXTERNAL AREA	6.46	SQ.M.	69.51	SQ.FT.
TOTAL AREA	163.56	SQ.M.	1,760.51	SQ.FT.
	.00.00		1,700.01	

## **DISCLAIMER:**







## FLOOR PLAN 3 BEDROOM DUPLEX





### 3 BEDROOM DUPLEX LOWER FLOOR

UNIT - 1,4,5,8

LEVEL 41

### **UNIT AREA**

INTERNAL AREA	144.92	SQ.M.	1,559.91	SQ.FT.
EXTERNAL AREA	8.18	SQ.M.	88.09	SQ.FT.
TOTAL AREA	153.10	SQ.M.	1,648.00	SQ.FT.
IOIAL AREA	155.10	39.111	1,040.00	59.111



### **DISCLAIMER:**





### 3 BEDROOM DUPLEX UPPER FLOOR

UNIT - 1,4,5,8

LEVEL 42

### **UNIT AREA**

TOTAL AREA	111.91	SQ.M.	1,204.54	
INTERNAL AREA		SQ.M. SQ.M.	1,204.54 00	SQ.FT.



### **DISCLAIMER:**





## FLOOR PLAN 4 BEDROOM DUPLEX - A





### 4 BEDROOM DUPLEX LOWER FLOOR - A

UNIT - 2 & 3

LEVEL 41

UNIT	AREA
	AREA

TOTAL AREA	170.33	SQ.M.	1,833.43	SQ.FT.
EXTERNAL AREA	13.39	SQ.M.	144.15	SQ.FT.
INTERNAL AREA	156.94	SQ.M.	1,689.28	SQ.FT.



## **DISCLAIMER:**

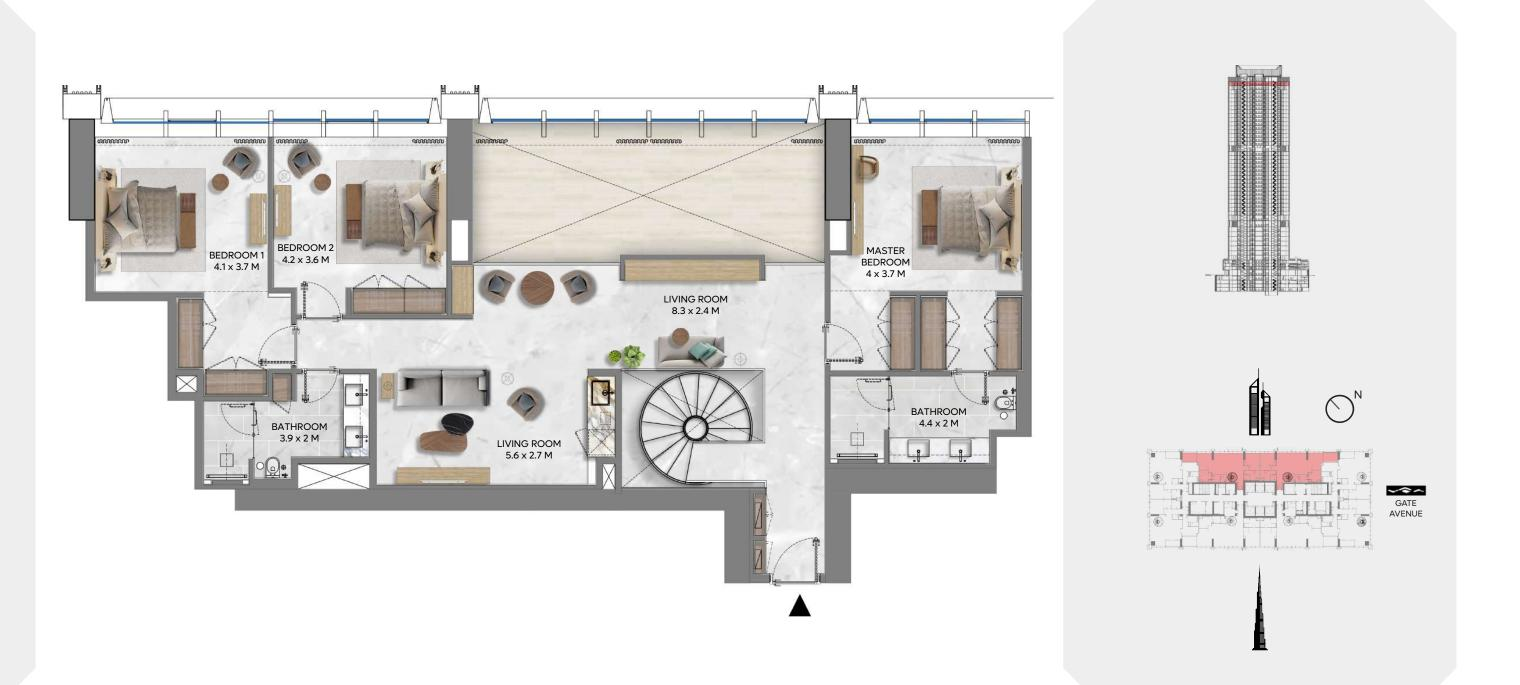




### 4 BEDROOM DUPLEX UPPER FLOOR - A

UNIT - 2 & 3

LEVEL 42



### **UNIT AREA**

TOTAL AREA	156.69	SQ.M.	1,686.58	SQ.FT.
EXTERNAL AREA	00	SQ.M.	00	SQ.FT.
INTERNAL AREA	156.69	SQ.M.	1,686.58	SQ.FT.

## **DISCLAIMER:**





## FLOOR PLAN 4 BEDROOM DUPLEX - B





### 4 BEDROOM DUPLEX LOWER FLOOR - B

UNIT - 6 & 7

LEVEL 41

UNIT AREA				
INTERNAL AREA	169.04	SQ.M.	1,819.51	SQ.FT.
EXTERNAL AREA	13.39	SQ.M.	144.15	SQ.FT.
	102.42	60 M		CO FT
TOTAL AREA	182.43	SQ.M.	1,963.66	SQ.FT.



## **DISCLAIMER:**







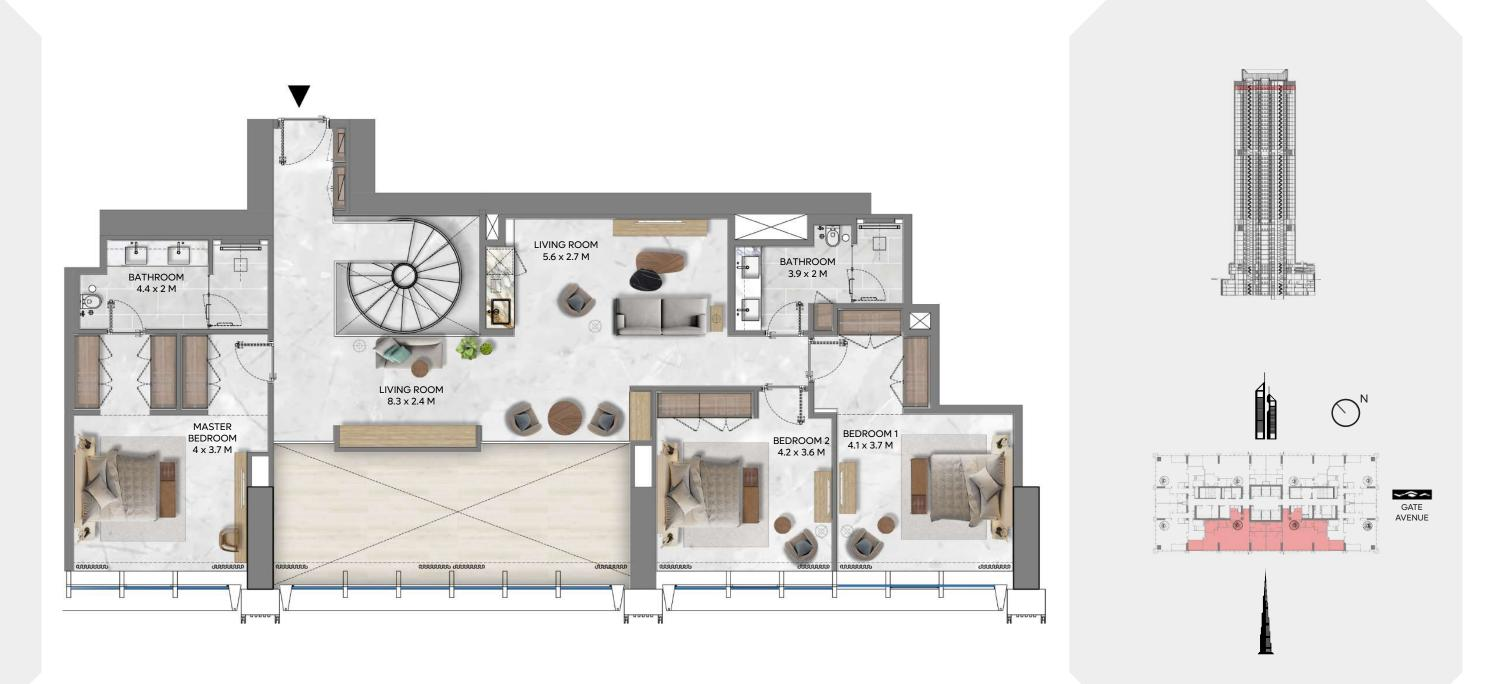
### 4 BEDROOM DUPLEX UPPER FLOOR - B

UNIT - 6 & 7

LEVEL 42

UNIT	AREA

INTERNAL AREA	153.81	SQ.M.	1,655.60	SQ.FT.
EXTERNAL AREA	00	SQ.M.	00	SQ.FT.
TOTAL AREA	153.81	SQ.M.	1,655.60	SQ.FT.



### **DISCLAIMER:**

